

TABULA HAITONG ASIA EX-JAPAN HY CORP BOND ESG UCITS ETF

(USD) - EUR-HEDGED DISTRIBUTING | TAEH | ISIN IE000DOZYQJ7

Investment objective

The Tabula Haitong Asia ex-Japan High Yield Corp USD Bond ESG UCITS ETF (USD) -EUR-Hedged Distributing (the Fund) aims to track the iBoxx MSCI ESG USD Asia ex-Japan High Yield Capped Index (IBXXUXJT Index), less fees and expenses. This share class also aims to hedge foreign currency exposure into euros.

About the index

The Index provides exposure to USD-denominated Asia ex-Japan HY bonds that meet the EU SFDR Article 8 benchmark requirements. The Index applies ESG filters to Asia ex-Japan HY bonds with remaining time to maturity of at least 1 year and an issuer notional of at least US\$400m.

The Index uses data provided by MSCI ESG Research to exclude issuers in violation of social norms (including the UN Global Compact), involved with controversial weapons or tobacco, causing significant environmental harm or with revenues from oil, gas, coal and energy intensive electricity above certain thresholds. In addition, an ESG tilt and momentum factor is applied.

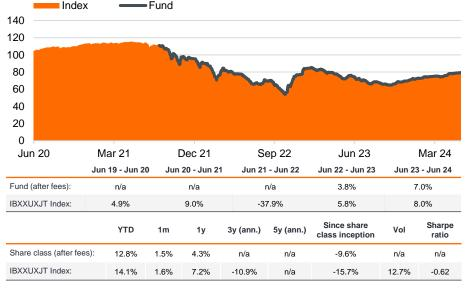
The Index has a 3% issuer cap and 50% sector cap, where excess weights are redistributed proportionately to the remaining bonds. Sector exposures are managed within 5% of the parent index. The +/- 5% sector weights are applied to the Index after the liquidity filters but before the ESG screens, tilt and momentum factors.

A detailed methodology is available in the documents section of tabulaim.com

Investment process

The ETF invests in a portfolio of corporate bonds that reflects the composition of the index as far as practicable and meets the EU criteria for Paris-aligned Benchmarks.

Performance



Data: Tabula IM/S&P Global, 30 June 2024. Volatility and Sharpe ratio are calculated over five years and includes Parent Index data if historic Fund Index data is not available. Fund represents the base currency Share Class Performance is shown where more than 12-months track record is available net of fees and on a total returns basis

The figures shown relate to past performance. Past performance is not a reliable indicator of future results.

Assets and NAV

Tabula assets*:	US\$1,009m
Fund assets:	US\$104.8m
NAV:	EUR6.066

*Represents assets where Tabula Investment Management Limited acts as Investment Manager and/or Marketer

Index information

Index

	Japan High Yield Capped Index
Index provider:	S&P Global (IHS Markit)
5	

iBoxx MSCI ESG USD Asia ex-

Bloomberg index IBXXUXJT Index

0.65%

Fund information Ongoing charge:

Replication:	Direct
Issuer:	Tabula ICAV
Investment manager:	Haitong International Asset Management (HK) Ltd
Administration:	HSBC Securities Services (Ireland) DAC
Custody:	HSBC Continental Europe, Dublin Branch
Fund inception:	02 September 2021

Share class 17 November 2021 inception:

Income treatment: Distributing, Semi-Annually Domicile: Ireland USD

Share class **EUR** currency:

Base currency:

IE000DOZYQ.I7 ISIN:

SFDR Article 8 Classification:

UK distributor/ Yes reporting status:

ISA & SIPP Yes eliaible:

AT, CH, DE, DK, ES, FI, FR, IT. IE. Registered countries: LU, NL, NO, PT, SE, UK



Capital is at risk. The value of your investment may go down as well as up and you may not get back the amount you invested. Investors should read the key risks section of this document, Key Investor Information Document and Prospectus prior to investing.

Tabula Haitong Asia ex-Japan HY Corp USD Bond ESG UCITS ETF

Key metrics

No. of bonds:	106
No. of issuers:	62
Average duration (yrs):	2.54
Average maturity (yrs):	3.01
Yield to maturity (EUR):	9.71%
Average credit rating:	BB-

Sustainability disclosures

Sustainability overview	This fund aims to provide exposure with improved broad environmental, social and governance (ESG) characteristics relative to the wider Asia ex-Japan USD high yield bond market.
SFDR classification	Article 8
Minimum % sustainable investments	50%
PAIs considered	No
Minimum alignment with EU taxonomy	0%
Exclusions	ESG Controversies (e.g. UNGC violation); Adult entertainment Alcohol Cannabis (recreational) Controversial weapons Conventional weapons Gambling Genetically modified organisms Nuclear power Nuclear weapons Thermal coal Tobacco
ESG data provider	MSCI ESG

Share class information

Exchange:	Xetra	Borsa Italiana
Trading hours:	0900 to 1730 (Frankfurt)	0900 to 1730 (Milan)
Trading currency:	EUR	EUR
Exchange ticker:	TAEH	TAEH
Bloomberg ticker:	TAEH GY	TAEH IM
RIC:	TAEH.DE	TAEH.MI
SEDOL/VALOR:	-	-
WKN:	A3C5NK	A3C5NK

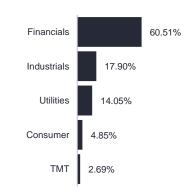
Recent distribution

Announcement date:	02 July 2024
Ex-date:	11 July 2024
Record date:	12 July 2024
Payment date:	25 July 2024
Distribution per share:	GBP0.3207
Distribution frequency:	Semi-annually

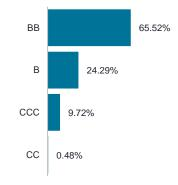
Credit exposure - country



Credit exposure - sector



Credit exposure - rating



For fund holdings, please visit tabulaim.com

Data: Tabula IM/Bloomberg. Composition data as at 30 June 2024.

Sustainability disclosures as at 31 December 2022. There is no guarantee that the yield stated will be achieved.

Tabula Haitong Asia ex-Japan HY Corp USD Bond ESG UCITS ETF

Key risks

- No capital protection: The value of your investment may go down as well as up and you may not get back the amount you invested.
- Liquidity risk: Lower liquidity means there are insufficient buyers or sellers to allow the Sub-Fund to sell or buy investments readily. Neither the Index provider nor the issuer make any representation or forecast on liquidity.
- Counterparty risk: The Sub-Fund may incur losses if any institution providing services such as safekeeping of assets or acting as a derivatives counterparty becomes insolvent.
- **ESG screening:** The environmental, social and governance screening criteria are embedded with the index selection process, which seeks to exclude bonds issued by companies involved in certain activities. The investment manager is not responsible for monitoring the screening process or confirming that all bonds which pass the screening process are issued by companies with adequate environmental, social or governance standards.
- Credit risk: The issuer of a financial asset held within the Fund may not pay income or repay capital to the Sub-Fund when due.
- High yield securities risk: The prices of high yield bonds are likely to be more sensitive to adverse economic changes or individual issuer developments than higher rated securities possibly leading to high yield issuers not being able to service their principal and interest payment obligations. The secondary market for securities that are high yield may be less liquid than the markets for higher quality securities.
- Emerging markets risk: Issuers from emerging markets are generally more sensitive to economic and political conditions than developed markets. Other factors include a greater 'liquidity risk', restrictions on investment or transfer of assets, failed/delayed delivery of securities or payments to the Fund and sustainability-related risks.
- Currency risk: Currency hedging may not completely eliminate currency risk in the Sub-Fund and may affect its performance

FOR MORE INFORMATION PLEASE VISIT TABULAIM.COM



This document is issued by Tabula Investment Management Limited ("Tabula"), on behalf of Tabula ICAV, an umbrella Irish collective asset-management vehicle incorporated in Ireland, authorised and regulated by the Financial Conduct Authority ("FCA"). Tabula is a private limited company registered in England and Wales (Registered no. 11286661). Registered address: 10 Norwich Street, London EC4A 1BD. Business address: 6th Floor, 55 Strand, London WC2N 5LR. The ETFs referenced in this document (each a "Fund") are open-ended investment subfunds of Tabula ICAV, which has variable capital, having segregated liability between its funds, and is organised under the laws of Ireland and authorised by the Central Bank of Ireland.

Waystone Investment Management (IE) Limited is the European investment distributor and is authorised in Ireland as an investment firm under the Markets in Financial Instruments Directive. Waystone Investment Management (IE) Limited is regulated by the Central Bank of Ireland and acts as a distributor in the European Union under reference number C1011. Waystone Investment Management (IE) Limited does not provide investment advice on an independent basis. For further details please contact IR@tabulagroup.com.

This is a marketing communication. It is not investment advice and is not an offer to sell or solicitation of an offer to buy any investment. Any decision to invest should be based solely on the Prospectus, Key Investor Information Document (KIID) and the latest half-yearly and/or annual report, available from your broker, financial advisor or at tabulagroup.com. This document is for Professional Clients (as defined by the FCA or MiFID Rules) and Qualified Investors only and should not be relied upon by any other persons. It is not for persons who are resident in the United States, Canada or any province or territory thereof, or in any other jurisdiction where the Fund is not authorised or registered for distribution. This document is for Professional Clients (as defined by the FCA or MiFID Rules) and Qualified Investors only and should not be relied upon by any other persons. It is not for persons who are resident in the United States, Canada or any province or territory thereof, or in any other jurisdiction where the Fund is not authorised or registered for distribution. You should satisfy yourself as to the full observance of the laws of any country that might be relevant to the subscription, purchase, holding, exchange, redemption or disposal of any investment. Tabula has not considered the suitability of this investment against your individual needs and risk

tolerance. No provider of information presented here, including index and ratings information, is liable for damages or losses arising from use of their information or for any losses relating to the accuracy, or completeness of such information. No warranty of accuracy is given and no liability in respect of any error or omission is accepted. The information in this document, especially as regards portfolio construction and parameter, reflects the current thinking of Tabula. and may be changed without further notice to you and should not be relied on for investment decisions. Investment in the products mentioned in this document may not be suitable for all investors. Past performance is not a guide to future performance and should not be the sole factor of consideration when selecting a product. The price of the investments may go up or down and the investor you may not get back the amount invested. Your income is not fixed and may fluctuate. The value of investments involving exposure to foreign currencies can be affected by exchange rate movements. We remind you that the levels and bases of, and reliefs from, taxation may change. In respect of the products mentioned this document is intended for information purposes only and does not constitute investment advice or an offer to sell or a solicitation of an offer to buy the securities described within.

The Fund has appointed as Swiss representative Waystone Services (Switzerland) SA, Av. Villamont 17, 1005 Lausanne, Switzerland, Tel: +41 21 311 17 77, email: switzerland@waystone.com. The Fund's Swiss paying agent is Banque Cantonale de Genève. The Prospectus, the Key Investor Information Documents, the Instrument of Incorporation as well as the annual and semi-annual reports may be obtained free of charge from the Swiss Representative in Lausanne. In respect of the Shares distributed in or from Switzerland, the place of performance and jurisdiction is at the registered office of the Swiss Representative. The issue and redemption prices are published at each issue and redemption on www.swissfunddata.ch.

The ETF referred to herein is not sponsored, endorsed, or promoted by MSCI ESG Research LLC or its affiliates ("MSCI") and it bears no liability with respect to the Fund ETF. Marks used herein are subject to license from MSCI. All goodwill and use of Marks inures to the benefit of MSCI. No other use of the Marks is permitted without a license from MSCI.

© 2024 Tabula Investment Management Limited®